



QUALITY MADE DOORS DESIGNED FOR YOU

WWW.U70.CO.UK

DOOR STYLES





STABLE DOOR

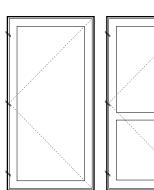
Making an Entrance....

All U70 doors are individually designed & made to be installed into your property by an authorised dealer – each type will compliment your home and its appearance. By choosing PVCu there is no compromise on performance, weathering (warp-free), durability or security.

The various styles of doors can be utilised in different locations and can vary in their dimension (obviously with size limitations), colour & glazing aspect. Each type of door is fortified with a high level of security combining roller cams, shoot bolts & deadbolts, although the arrangement and number of components may vary.

The 'standard single door' can be designed with full, half or sectional glazing and can accommodate a large selection of decorative panels.

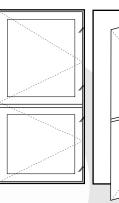
By adapting the general design it is possible to manufacture a traditional 'stable door' arrangement.

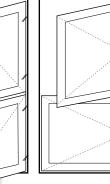




FRENCH DOORS (Generally as a pair of doors but can be fabricated with integral side panels as shown left, or separate side screens.)











(3 and 4 part styles available)





U7(



A choice of Composite Doors are available with many specialised designs and features.

This product integrates PVCu and other materials to provide a 'wood grained' permanent colour, still with the aesthetic appearance of a timber door.

For more details please ask for the reletive specialised brochure.



Most door styles can be coupled with other U70 products.









THE DOOR IMAGE SHOWN IS AN INVERTED DOOR PANEL STYLE WITH A CLOSE-UP VIEW OF THE DECORATIVE BEVEL DESIGN.





Virtually all of the door styles can be fabricated using the STANDARD RANGE OF COLOURS & FOILS this also applies to the varied selection of door panels (see centre pages) and a choice of furniture to add the finishing touch!









Inverted



Glass Clear/Obscure Inverted



Glass Clear/Obscure DP2 Inverted



Inverted





FOILED FINISHES



THE 'GRAIN' ON BOTH RAISED AND INVERTED PANELS RUNS VERTICALLY ON ALL FINISHES (RAISED PANELS SHOWN ABOVE)



DP3 Raised



Inverted

Door sections are manufactured using Profiles and are Fully Steel Reinforced.







DP4 Clear/Obscure Raised





Glass As Design Shown **DP10** Raised RESIN

DP9** has a unique backing patterned glass known as 'Glue-Chip' and is difficult to match when side panels or adjacent windows are involved - a contrasting patterned glass is the general compromise.





LETTERPLATES

Letterplates are from the Fabfifix colour range GOLD . CHROME SATIN . BLACK . WHITE





DP16 Clear/Obscure Raised with



Film Colour Blue, Black Green, Red Coral Not Available **DP20*** Inverted RESIN

REINFORCMENT

All panels are manufactured with a STANDARD central 9mm MDF solid core to provide security and stability - this can be optionally upgraded to a full 24mm MDF



Knockers are from the FabGFiX colour range With or without Spyhole

GOLD . CHROME SATIN . BLACK . WHITE



DP17 Clear/Obscure Raised



Raised

DP10 and **DP20** incorporate a bespoke obscured glazing appearance and cannot facilitate any other choice of patterned backing glass – it is possible with **DP20** to change the film colour with the exception that there is no Coral coloured film choice.

DP25

Inverted

DP18 Inverted

Glass



Glass Clear/Obscure with Georgian Bars Raised

FURNITURE

Furniture is from the FabliFiX colour range

GOLD . CHROME SATIN . BLACK . WHITE

HALF PANELS



DP26 Raised



DP19* Inverted

Solid





Lever/Lever

Key locking to both types of handles

Glass Clear/Obscure

Optional Thumb-Turn



DP27 Raised

GLAZING DETAILS

ALL GLAZED PANELS SHOWN, EXCEPT THE RESIN DESIGNS (see note) HAVE THE CHOICE OF EITHER A CLEAR OR AN **OBSCURE BACKING GLASS** FROM THE STANDARD PILKINGTON RANGE.

IN ADDITION, SEVEN OF THE PANELS HAVE A FURTHER CHOICE OF COLOURED FILMS THAT CAN BE SELECTED. PLEASE NOTE THAT THESE PANELS* CAN ALSO BE CHOSEN WITH EITHER A CLEAR OR OBSCURE BACKING GLASS.





Pad/Lever





DP28 Tongue & Groove







TECHNICAL DETAILS

- UK 70mm PVCU VIRGIN EXTRUDED PROFILES
- ALL SECTIONS REINFORCED TO BSI TESTS
- 🗩 PAS 23 / 24 🛛 👾 AVAILABLE
- OPTIONAL 'WELDED & BOLTED' CORNER JOINTS
- STANDARD 3 WAY ADJUSTABLE FLAG HINGES
- OPTIONAL VARIOUS LOW THRESHOLDS
 SHOOT BOLTS TO BOTH FRENCH DOOR LEAFS
- VALE 10 POINT MULTI-LOCKING HARDWARE
- (Not possible on all door styles)

Within many of the door styles the introduction of one or more transoms / mullions is possible to enhance the design – a mullion has been fabricated into the door (photo right) to compliment the inverted feature panel.



It is possible to form a 'crucifix' joint above and below the midrail by combining a vertical mullion and the horizontal midrail.

COUPLING BARS

A coupling bar can be incorporated between the junction of two or more products to add more stability or create a structural support. The three main types are shown right. The photograph on far right depicts the use of the 3mm coupler. The 8mm heavy duty is shown in photo below. Also a 24mm structural aluminium section with external covering strips that are colour related to the product is available.

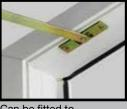






Fitted between the hinge positions to further fortify the door.


OPTIONAL OVERHEAD DOOR RESTRICTOR




Can be fitted to open in / out opening doors or French doors.

U70





Door styles can be fitted with some form of low threshold. It is more common within the Standard range, Stable Door, French Doors and Composite Door to incorporate the milled finished (Gold or Silver)low aluminium or mobility thresholds



THE THRESHOLDS SHOWN CANNOT BE UTILISED WITHIN THE PATIO DOOR & BI-FOLD DOOR RANGE.





PLEASE NOTE: WHEN USING LEAD WORK PATTERNS BETWEEN WINDOWS & DOORS (AS SHOWN BELOW) IT IS NOT ALWAYS POSSIBLE TO HORIZONTALLY ALIGN





(Not available on composite or patio doors)



Bi-Fold Doors

Bi-Fold doors can provide a new perspective to everyday living and add the visual versatility of extending the interior of a room to the exterior of your garden, balcony or adjoining room.

With a smart appearance, advanced performance & sophisticated gearing the multi-folding panels (up to 7 leafs) which can be connected in various



configurations and smoothly concertinaing open to provide an open plan living area. Available in white and standard foils with a choice of handle colours.

Image: Construction of the second second

ALL LEFT HAND DESIGNS SHOWN ARE AVAILABLE RIGHT HANDED

CERTAIN SIZE RESTRICTIONS APPLY TO DOOR LEAFS, OVERALL DIMENSIONS & FOILED PRODUCTS

Patio Doors



STEEL REINFORCING WITHIN ALL OUTER FRAME AND SASHES
TRADITIONAL OR DECORATIVE FEATURE TO MAIN SECTIONS
FIXED SASH MECHANICALLY JOINED TO OUTER FRAME
6 HOOK BI-DIRECTIONAL LOCK (8 POINT OVER 2.1m HEIGHT)
'DURASEAL' COATED STAINLESS STEEL LOCKING KEEP PLATE
STAINLESS STEEL TRACK & TANDEM ROLLERS (7mm ADJUSTMENT)
ALUMINIUM INTERLOCKS FOR SECURITY WITH WOOL PILE SEALS
ANTI-LIFT BLOCKS & DRAUGHT 'STOP PLUG' FITTED AS STANDARD
ANTI-DRILL / PICK EURO PROFILE KEY CYLINDER SUPPLIED
OGEE OR FLAT INTERNAL BEADS TO ACCOMMODATE 28mm UNITS

QUALITY MADE DOORS







FEATURES





LEVER/LEVER

BOTH TYPES ARE

AVAILABLE IN WHITE, BLACK, GOLD & CHROME

PAD/LEVER

DOUBLE LEVER

HANDLES

BARREL A STANDARD **KEY BARREL IS** SHOWN LEFT



THUMBTURN

be used in the locking system of most doors.

STANDARD FLAG HINGE

Standard white hinges are also available in dark brown & caramel.

These Hinges are designed to meet PAS 23/24 criteria and have 3D adjustment facility.

YALE MULTI-POINT LOCKING MECHANISM

Standard on all doors - not used on Stable Doors. The lock can be fitted with optional shoot bolt extensions (Standard on French Doors).



DRIP BAR

Inward doors only.

IT IS ADVISABLE TO FABRICATE DOORS & FRAMES SEPARATELY THEN INCORPORATE 'COUPLERS' TO CONNECT. THESE VARY IN SIZE FOR STRENGTH AND STABILITY.

THE 'ARTISAN' RANGE OF FOILED COLOURS IS AVAILABLE TO STANDARD & FRENCH DOORS







All of our literature is printed on FSC approved paper from well managed and sustainable sources. As a company we have a policy of continuously improving products in line with new material and manufacturing techniques. Information contained in this brochure is therefore subject to alteration without prior notice. Copyright 2015 Version 5.0